

Johns Hopkins University April 11, 2019

Rachana Ananthakrishnan - rachana@globus.org

Greg Nawrocki - greg@globus.org



globus

What we hope to accomplish today

Agenda – can be dynamic

- Morning higher level
- Late Morning / Afternoon more technical
- Globus always moving forward
 - GCS 4.x to CGS 5.x
 - Old Web App to the current Web App
 - All in the name of High Assurance

 Give you a taste of many different parts of Globus to encourage you to explore



09:00—10:30	Globus: Beyond File Transfer
10:30—10:45	snack break (refreshments provided)
10:45-11:30	Globus High Assurance for Protected Data
11:30—12:30	Automating Research Data Workflows
12:30—13:30	Lunch break (lunch provided)
13:30—14:30	Globus Endpoint Administration
14:30—15:30	Leveraging the Globus Platform
15:30—15:45	snack break (refreshments provided)
15:45—16:30	Best Practices for Data Sharing

Drives Down TCO for Large-Scale Research Collaboration

Platforms		Composable Infrastructure		Clou	ıd	Prin	nary
 Ultrastar®	$\rightarrow \leftarrow$	- OpenFlex™	→ ←	— ActiveSo	cale™ —→	← Intelli	Flash™ →
Flash and HDD Platforms	:	Software Composable Infrastructure	2	Object Sto Geo-Distrib		Unified Block an NVMe, All-Flas	-
		->		\bigotimes			~
Density	Capacity	Durability		Integrity	Performan	ce Mana	geability



-



Western Digital Offers Expansive Portfolio of Platforms and Systems

globusworld

Beyond File Transfer A Globus Introduction and more!

Rachana Ananthakrishnan - rachana@globus.org

Greg Nawrocki - greg@globus.org

Johns Hopkins University April 11, 2019



globus

Research data management today



How do we... ...move? ...share? ...discover? ...reproduce?



Index?

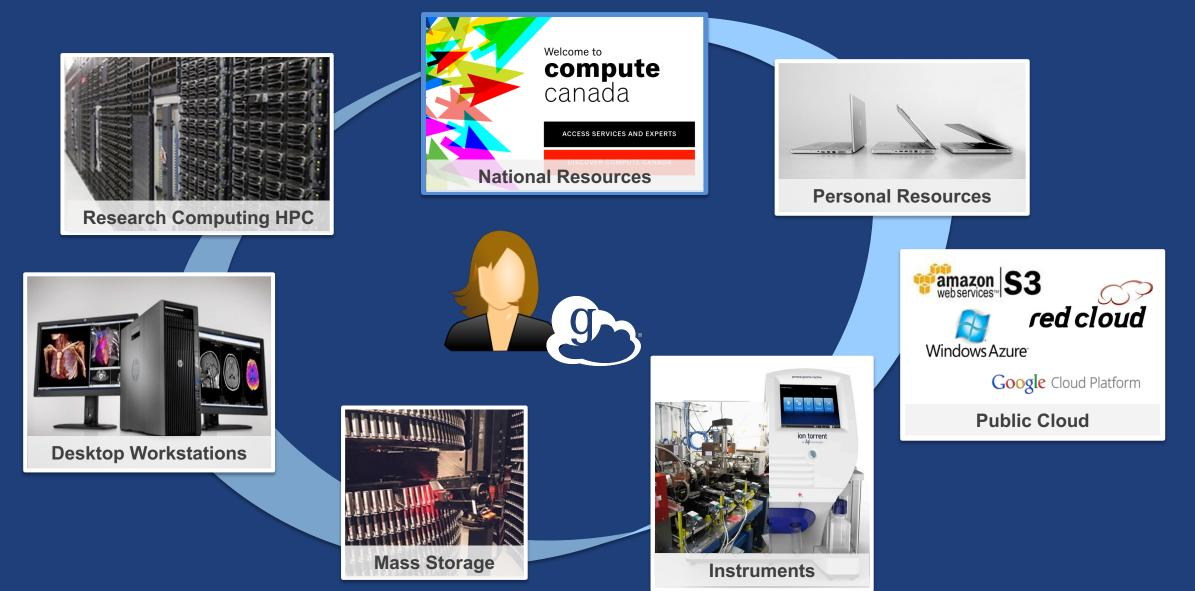


Globus delivers...


Fast and reliable big data transfer, sharing, publication, and discovery... ...directly from your own storage systems...

...via software-as-a-service using existing identities with the overarching goal of...

Unifying access to data across tiers



Storage Connectors - globus.org/connectors



Share with collaborators/community



Manage data from instruments



Next-Gen Sequencer



MRI





Cryo-EM

Advanced Light Source



Analysis

store

High-durability, low-cost store



Remote visualization



Personal system

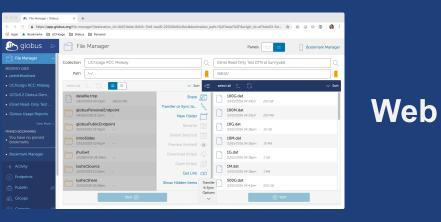


Light Sheet Microscope

Use(r)-appropriate interfaces



Globus service



(globus-cli) jupiter:~ vas\$ globus Usage: globus [OPTIONS] COMMAND [ARGS]...

LOPITONS COMMAND LARGS ...

Options:

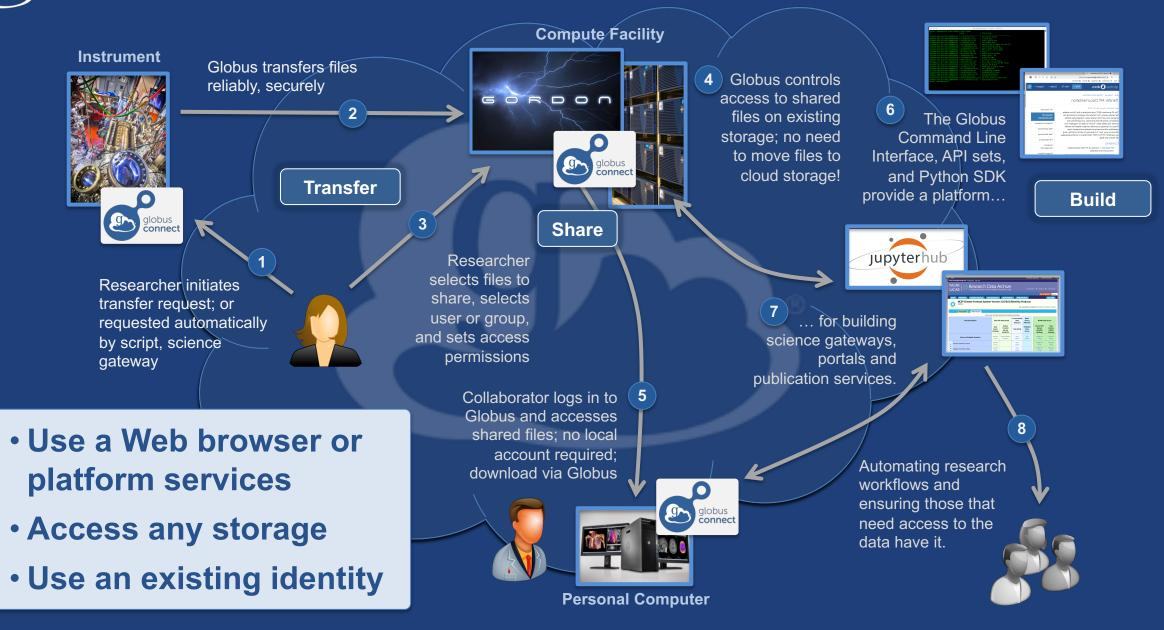
-v,verbose	Re Control level of output a use added a
-h,help	Show this message and exit.
-F,format [j	son text] Output format for stdout. Defaults to text
map-http-stat	us TEXT Map HTTP statuses to any of these exit codes:
New -	0,1,50-99. e.g. "404=50,403=51"
Slide Section	
Commands:	
bookmark	Manage Endpoint Bookmarks
config	Modify, view, and manage your Globus CLI config.

CLI

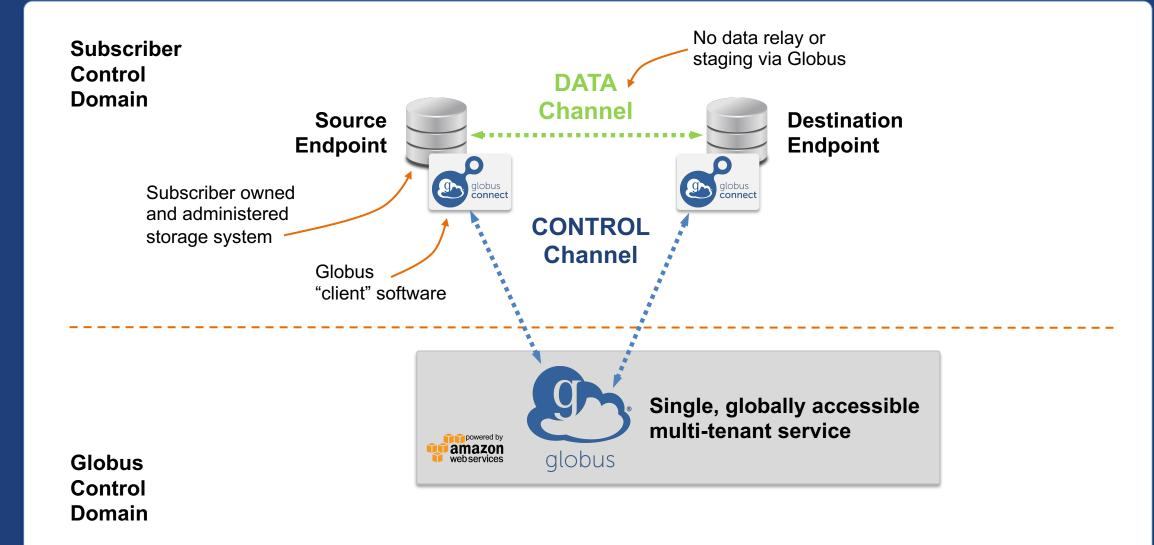
GET /endpoint/go%23ep1 PUT /endpoint/vas#my_endpt 200 OK X-Transfer-API-Version: 0.10 Content-Type: application/json

Rest API

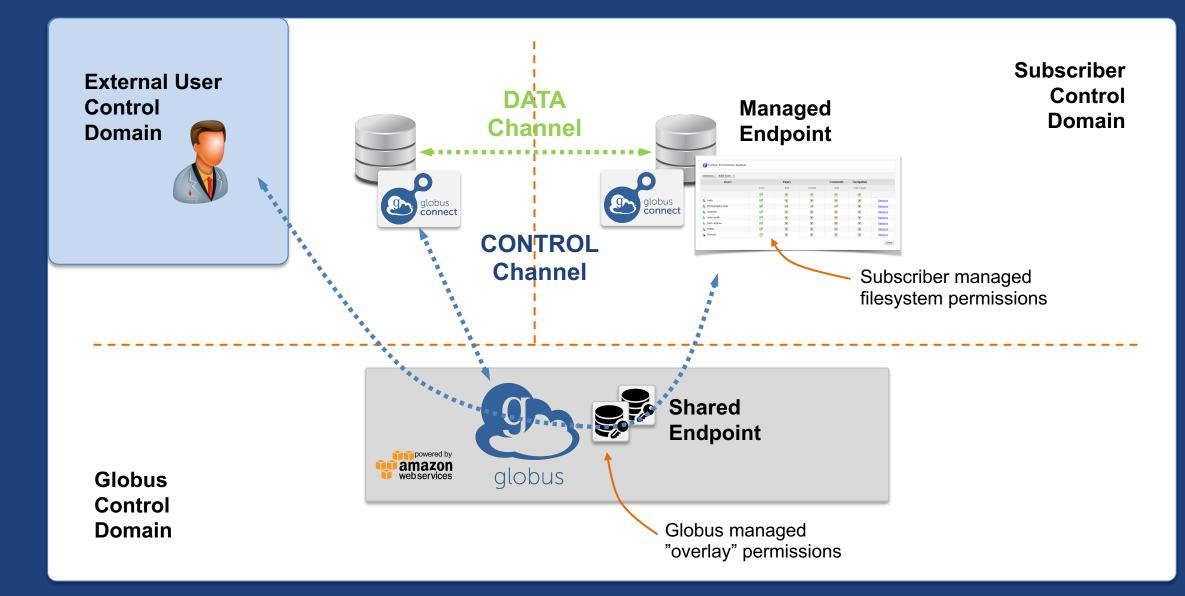
Grand Globus SaaS / PaaS: Research data lifecycle



Conceptual architecture: Hybrid SaaS



Conceptual architecture: Sharing








...makes your storage system a Globus endpoint

Endpoints (Collections)

Storage abstraction

- All transfers happen between two endpoints
- Globus Connect instantiates endpoints
- Collection ~= Endpoint
- Test / Demo Endpoints
 - Globus Tutorial Endpoint 1
 - Globus Tutorial Endpoint 2
 - ESnet Test Endpoints
 - Contain file samples of various sizes
- Globus Connect Personal
 - Now your laptop is an endpoint
 - https://www.globus.org/globus-connect-personal

Globus Connect Personal



- Installers do not require admin access
- Zero configuration; auto updating
- Handles NATs
- Installs in seconds easy to delete I'll prove it!

The Globus Web App - Accounts

- A Globus Account is
 - A Primary Identity
 - Possible Linked Identities
- Linking Identities
- Managing Identities
- Consents



Demonstration Identities File Transfer File Sharing

The Globus Web App - Hidden in Plain Sight

The Hamburger Menu

- Not always the same based on the type of endpoint and the storage behind it
- A great place to get the link to a share

Transfer Settings

- label when using the activity monitor it's nice to see a recognizable name
- sync only transfer new or changed files
- delete files on destination that do not exist on source
- preserve source file modification times
- verify file integrity after transfer
- encrypt transfer
- Search
 - The magic of the magnifying glass
 - Search for: Endpoints / Users / Groups



- Recent / History / Filter
- Drilling Down
 - File transfer statistics
 - Overview
 - Event Log
 - Cancelling an active task

Endpoint Sharing and Roles

Sharing

- Select the directory and create the "share"
- A "share" is another type of endpoint
- Share with: Users / Groups / All Globus Users

Roles

 Giving others (or groups of others) control or monitoring rights for your endpoints



What can they be used for?

Sharing: Access permissions for more than one person
Roles: Endpoint management and monitoring

• Groups

- Creating groups and setting the visibility
- Members (invitations), Subgroups, Settings

Settings

- Policies / Membership Fields / Terms & Conditions
- Roles

Giving others authority over your groups



- Just like browser bookmarks frequently used, or maybe not used frequently enough!
- Creating a bookmark
- Using a bookmark
- Sorting and Filtering
- Editing and Deleting

Globus Command Line Interface

(globus-cli) jupiter:~ vas\$ globus Usage: globus [OPTIONS] COMMAND [ARGS]...

Options:

-v, --verbose
-h, --help
-F, --format [json|text]
--map-http-status TEXT

Control level of output Show this message and exit. Output format for stdout. Defaults to text Map HTTP statuses to any of these exit codes: 0,1,50-99. e.g. "404=50,403=51"

Commands:

bookmarkManage Endpoint BookmarksconfigModify, view, and manage your Globus CLI config.deleteSubmit a Delete TaskendpointManage Globus Endpoint definitionsget-identitiesLookup Globus Auth Identitieslist-commandsList all CLI CommandsloginLogin to Globus to get credentials for the Globus CLIlogoutLogout of the Globus CLIlsList Endpoint directory contentsmkdirMake a directory on an EndpointrenameRename a file or directory on an EndpointtaskManage asynchronous TaskstransferSubmit a Transfer TaskversionShow the version and exitwhoamiShow the currently logged-in identity.	C	uninarias.	
deleteSubmit a Delete TaskendpointManage Globus Endpoint definitionsget-identitiesLookup Globus Auth Identitieslist-commandsList all CLI CommandsloginLogin to Globus to get credentials for the Globus CLIlogoutLogout of the Globus CLIlsList Endpoint directory contentsmkdirMake a directory on an EndpointrenameRename a file or directory on an EndpointtaskManage asynchronous TaskstransferSubmit a Transfer TaskversionShow the version and exit		bookmark	Manage Endpoint Bookmarks
endpointManage Globus Endpoint definitionsget-identitiesLookup Globus Auth Identitieslist-commandsList all CLI CommandsloginLogin to Globus to get credentials for the Globus CLIlogoutLogout of the Globus CLIlsList Endpoint directory contentsmkdirMake a directory on an EndpointrenameRename a file or directory on an EndpointtaskManage asynchronous TaskstransferSubmit a Transfer TaskversionShow the version and exit		config	Modify, view, and manage your Globus CLI config.
get-identitiesLookup Globus Auth Identitieslist-commandsList all CLI CommandsloginLogin to Globus to get credentials for the Globus CLIlogoutLogout of the Globus CLIlsList Endpoint directory contentsmkdirMake a directory on an EndpointrenameRename a file or directory on an EndpointtaskManage asynchronous TaskstransferSubmit a Transfer TaskversionShow the version and exit		delete	Submit a Delete Task in the submit a Delete Task
list-commandsList all CLI CommandsloginLogin to Globus to get credentials for the Globus CLIlogoutLogout of the Globus CLIlsList Endpoint directory contentsmkdirMake a directory on an EndpointrenameRename a file or directory on an EndpointtaskManage asynchronous TaskstransferSubmit a Transfer TaskversionShow the version and exit		endpoint	Manage Globus Endpoint definitions
loginLogin to Globus to get credentials for the Globus CLIlogoutLogout of the Globus CLIlsList Endpoint directory contentsmkdirMake a directory on an EndpointrenameRename a file or directory on an EndpointtaskManage asynchronous TaskstransferSubmit a Transfer TaskversionShow the version and exit		get-identities	Lookup Globus Auth Identities
logoutLogout of the Globus CLIlsList Endpoint directory contentsmkdirMake a directory on an EndpointrenameRename a file or directory on an EndpointtaskManage asynchronous TaskstransferSubmit a Transfer TaskversionShow the version and exit		list-commands	List all CLI Commands
IsList Endpoint directory contentsmkdirMake a directory on an EndpointrenameRename a file or directory on an EndpointtaskManage asynchronous TaskstransferSubmit a Transfer TaskversionShow the version and exit		login	Login to Globus to get credentials for the Globus CLI
mkdirMake a directory on an EndpointrenameRename a file or directory on an EndpointtaskManage asynchronous TaskstransferSubmit a Transfer TaskversionShow the version and exit		logout	Logout of the Globus CLI and encoded along possible networks and
rename Rename a file or directory on an Endpoint task Manage asynchronous Tasks transfer Submit a Transfer Task version Show the version and exit		ls	List Endpoint directory contents
task Manage asynchronous Tasks transfer Submit a Transfer Task version Show the version and exit		mkdir	Make a directory on an Endpoint
transfer Submit a Transfer Task version Show the version and exit		rename	Rename a file or directory on an Endpoint
version Show the version and exit		task	Manage asynchronous Tasks a Thread La
		transfer	Submit a Transfer Task recent cold lost)
whoami Show the currently logged-in identity.		version	Show the version and exit
		whoami	Show the currently logged-in identity.

Open source, uses Python SDK

docs.globus.org/cli github.com/globus/ globus-cli



Installation

- docs.globus.org/cli/installation
- Prerequisites

Logging On (remember the consents?)

– globus login / logout

Getting help / list of commands

- globus --help
- globus list-commands

Doing something

- It all about the UUIDs
- Don't forget the file paths!

The Globus CLI – Let's do a few things...

Find endpoints

- globus endpoint search Midway
- globus endpoint search ESNet
- globus endpoint search --filter-scope=recently-used
- Find endpoint contents
 - globus ls af7bda53-6d04-11e5-ba46-22000b92c6ec

• Transfer a file

- From ESnet Read-Only Test DTN at CERN to Midway
- Note the specific paths
- globus transfer d8eb36b6-6d04-11e5-ba46-22000b92c6ec:/~/data1/1M.dat af7bda53-6d04-11e5-ba46-22000b92c6ec:/~/1M.dat

Transfer a directory

- From Globus Tutorial Endpoint 2 to Midway (create directory and contents)
- globus transfer --recursive ddb59af0-6d04-11e5-ba46-22000b92c6ec:/~/sync-demo af7bda53-6d04-11e5-ba46-22000b92c6ec:/~/syncDemo
- https://docs.globus.org/cli/examples/

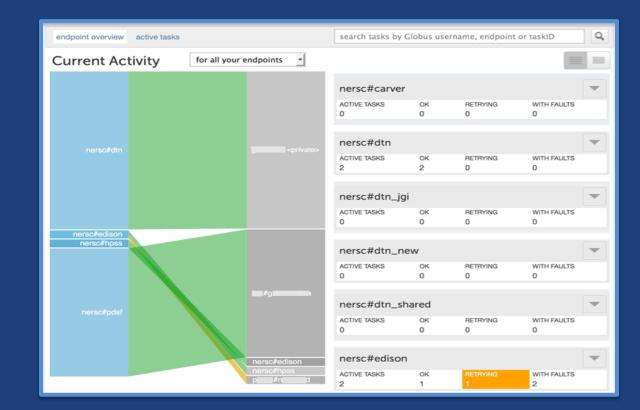




Globus sustainability model

Standard Subscription

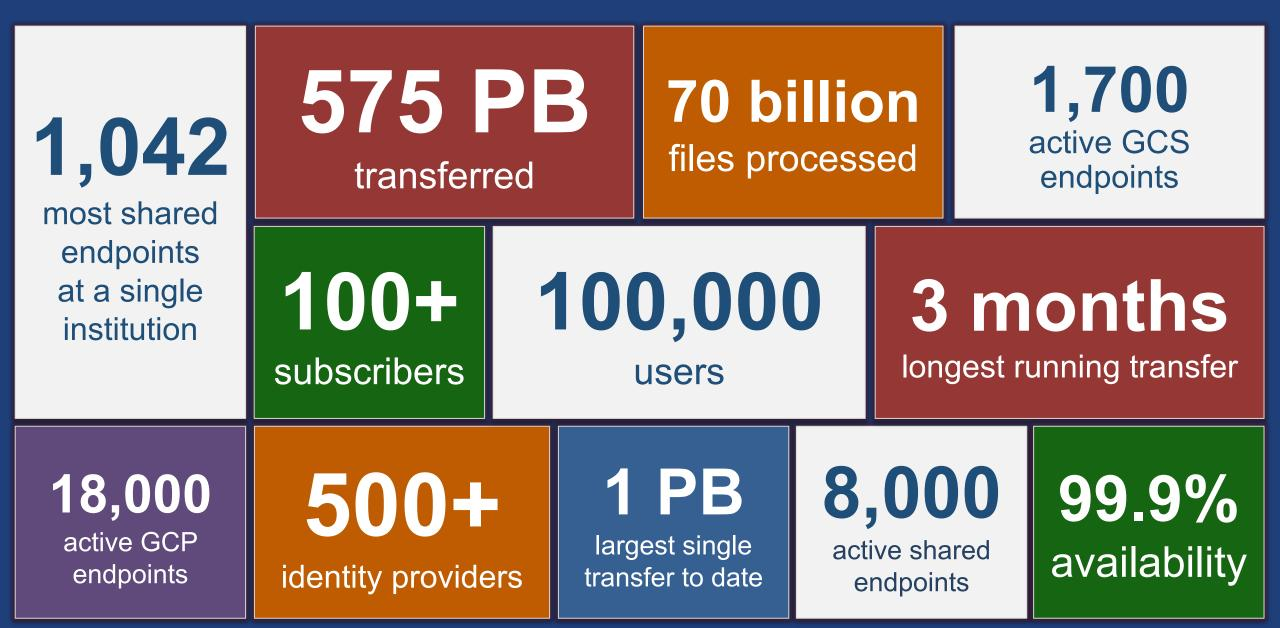
- Shared endpoints
- Data publication
- Management console
- Usage reporting
- Priority support
- Application integration
- HTTPS support (coming soon)
- Branded Web Site
- Premium Storage Connectors
- Alternate Identity Provider (InCommon is standard)



The path to sustainability



Globus by the numbers



Globus on your Campus

- Webinars
- Programs
 - Helping you evangelize Globus within your institution.
- Professional Services
- Globus World Tour
 - Taking the show on the road.

